

Art School Futures Lab Potsdam

18 November 2022

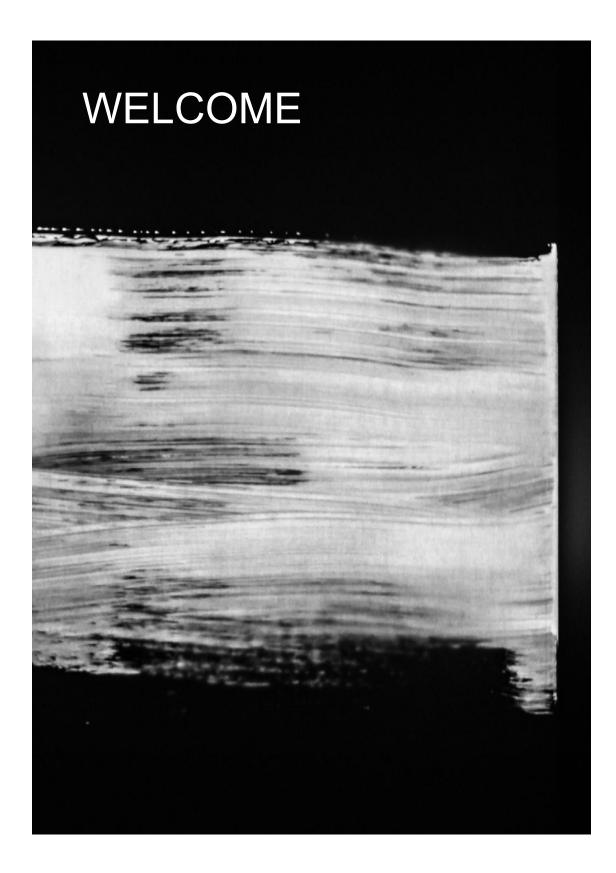




Re-arrive in the futures mindset







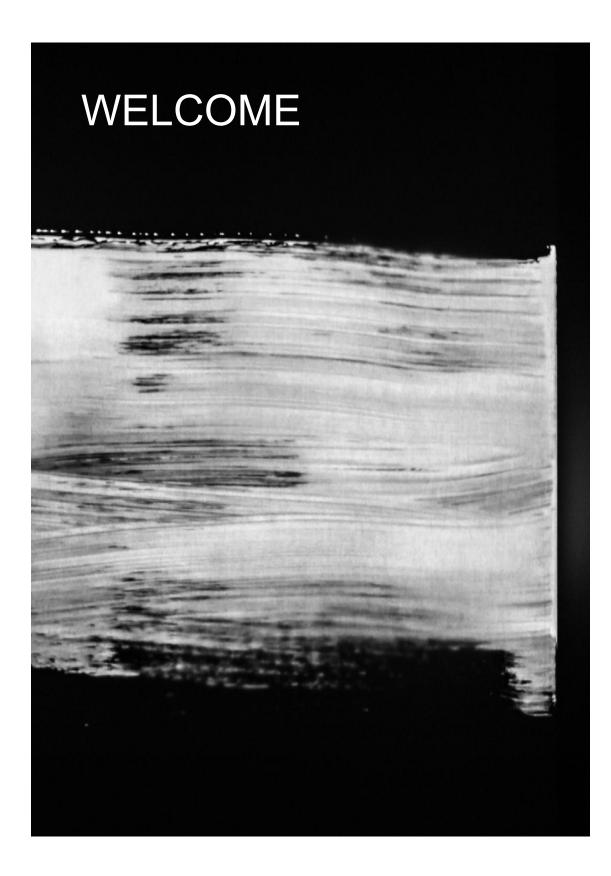
Focus

Climate justice in the art school Structures & Ways of working

Aim & objectives:

- To discuss futures images from previous day
- To create a futures image
- To develop an artefact for a futures archive
- To visit the futures archive





Overall structure of the lab

- Examine & discuss Futures Image Lab 1
- Futures Jump
- Co-create Futures Image
- Co-create Futures Artefact
- Break
- Presentation & discussion





Discuss futures images

We discuss the futures images from lab #1



• In the images, what might be the themes/issues that we jointly agree on as preferable - why? • In the images, what might be the themes/issues that we jointly agree on as non-preferable - why?



Future jump #2

Done by klasse klima





Create a futures image (#2)

Use the information of the previous lab and create a futures image (a-snap shot) of a climate just learning environment (focus: political structures & collaborative work & working ethics).

- climate justice in art schools?
- together?
- in art schools?

Make notes on google drive

• What kind of political structures are needed for • Who are you working with and how do you work

• What working ethics are needed for climate justice



Create a futures image (#2)

Write a short summary 3-5 sentences to describe your futures image



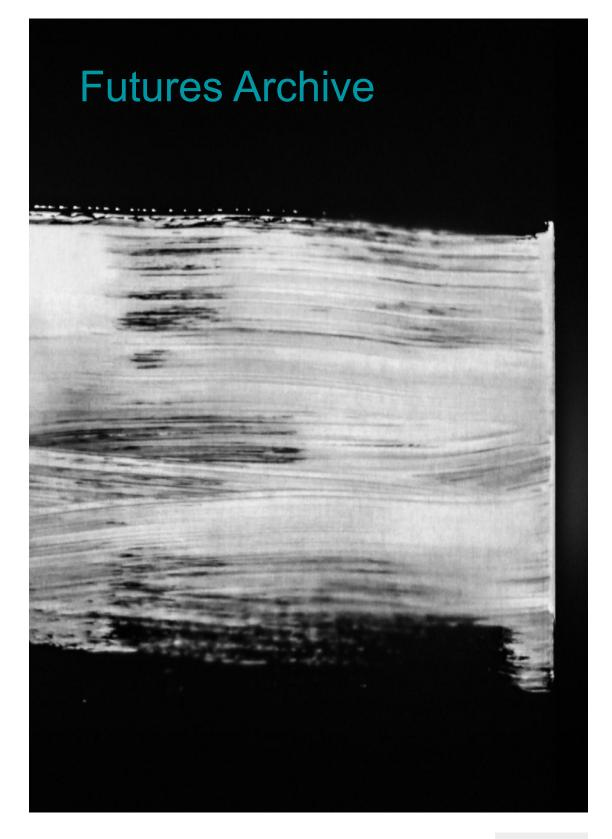
10'

Break

15 minutes







From futures images towards an artefact

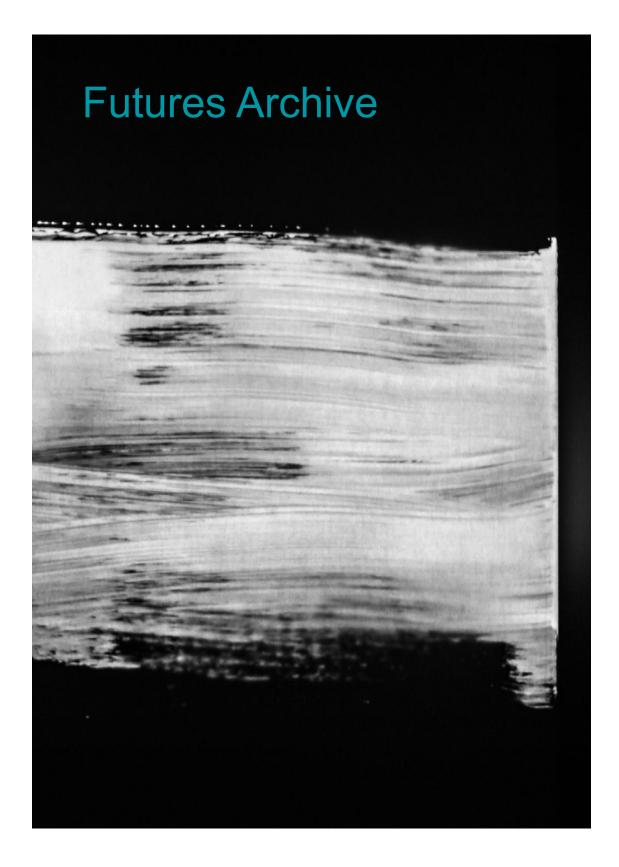
Working with limited resources

- Futures image with AI
- Co-create artefact 2
- Co-create exhibition label

40'



resources /ith Al ct 2 ition label



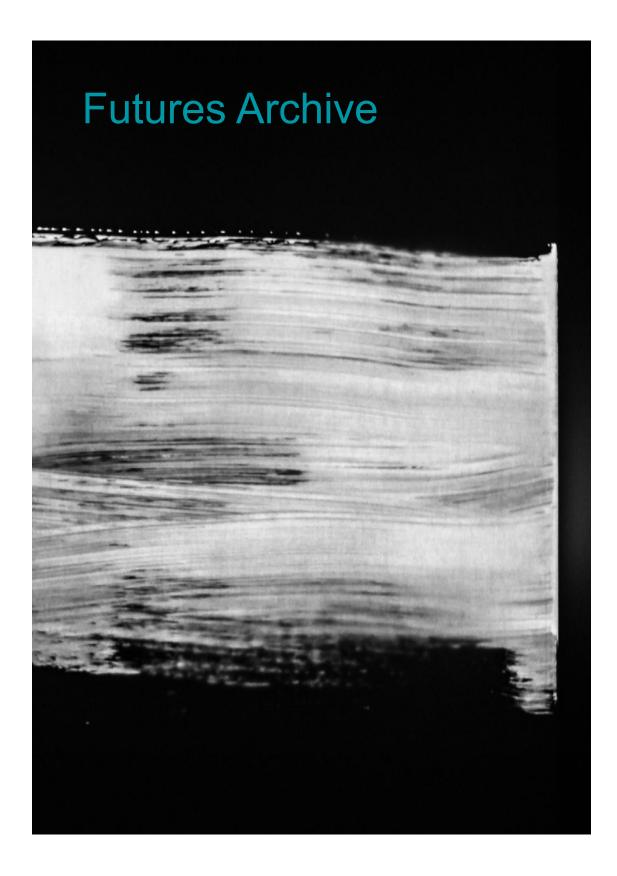
The exhibition label

Tell 'the story' of the object.

- favorable culture.
- Write in the **present tense**.

Title of the artefact / Materials that the artefact is made of / Name of the team members / Text for the label (max 230 words / 1200 characters)

The 5 W's: when / what / who / where / why. Describe the key components and main principles of the world in which the artefact 'lives'. Describe the change drivers that led to this situation, main principles, and key components of



Steps to take

- Decide which artefact you will create (you can work as a group, a duo, or individually).
- Start creating! Don't forget to take enough time to write the exhibition label.



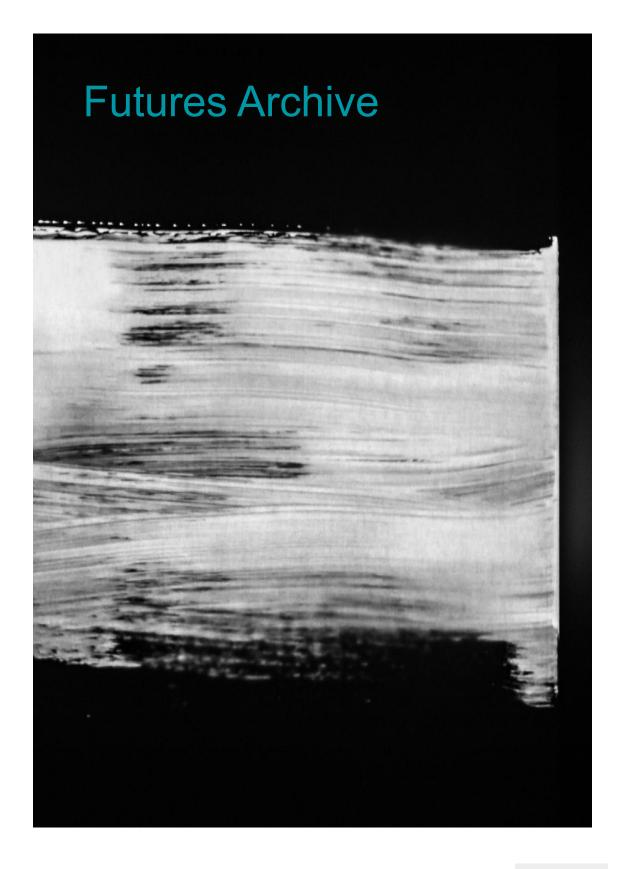
• Brainstorm on the question what future artifacts (archive objects) could tell something about 2045, incorporating the topics and ideas that you have discussed within the future image.



Lunch (60 minutes)







Present your artefact & discussion

Present your artefact for the group (max. 3')

Discussion:

- images?

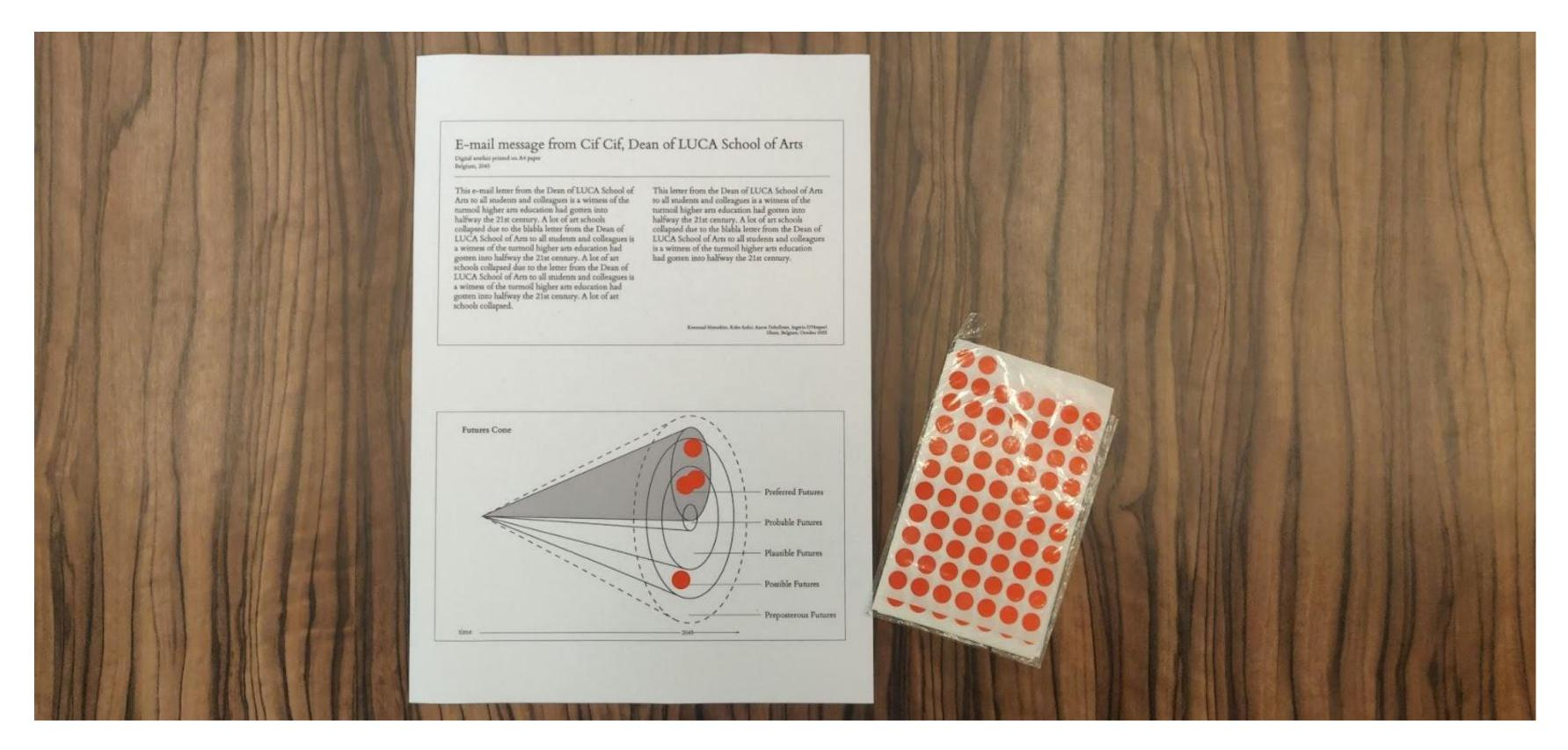
Voting



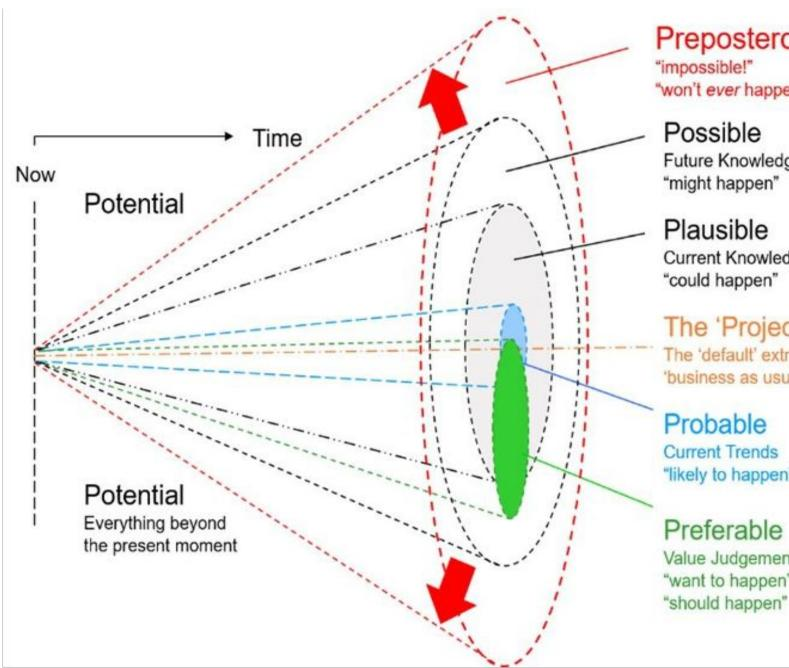
• What kind of values are behind these

• What values should we keep and what change? Are there any totally new values?

The Futures Archive



Futures images



The Futures Cone, Voros, 2017



Preposterous!

"won't ever happen!"

Future Knowledge

Current Knowledge

The 'Projected' Future The 'default' extrapolated 'business as usual' future

"likely to happen"

Value Judgements "want to happen"

Marcel Bückner marcel@xenorama.de

contact details

Lena Gieseke I.gieseke@filmuniversitaet.de

Koenraad Hinnekint koenraad.hinnekint@luca-arts.be

Klasse Klima https://klasseklima.org/

Lea Minow <u>I.minow@filmuniversitaet.de</u>

Satu Tuttila satu.tuittila@uniarts.fi



Thank you!



.eu

Futures Art School Trends 2045